
CBR2-L010M SERIES SILICON BRIDGE RECTIFIERS



www.centralsemi.com

DESCRIPTION:

The CENTRAL SEMICONDUCTOR CBR2-L010M series types are silicon single phase, full wave bridge rectifiers designed for general purpose applications.



 V_{F}

I_F=2.0A

MARKING: FULL PART NUMBER

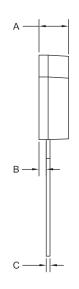
1.1

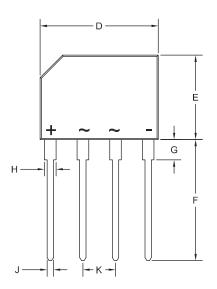
MAXIMUM RATINGS: (T _A =25°C unless otherwise noted)			CBR2					
	SYMBOL	-L010M	-L020M	-L040M	-L060M	-L080M	-L100M	UNITS
Peak Repetitive Reverse Voltage	V_{RRM}	100	200	400	600	800	1000	V
DC Blocking Voltage	v_R	100	200	400	600	800	1000	V
RMS Reverse Voltage	V _{R(RMS)}	70	140	280	420	560	700	V
Average Forward Current (T _A =55°C)	IO		2.0 A				Α	
Peak Forward Surge Current	I_{FSM}			6	0			Α
Operating and Storage Junction Temperature	T _{.J} , T _{sta}			-65 to	+150			°C

CBR2-L010M SERIES SILICON BRIDGE RECTIFIERS



CASE B-M - MECHANICAL OUTLINE





MARKING: FULL PART NUMBER

DIMENSIONS									
	INC	HES	MILLIMETERS						
SYMBOL	MIN	MAX	MIN	MAX					
Α	0.132	0.144	3.35	3.65					
В	0.027	0.043	0.70	1.10					
С	0.012	0.025	0.30	0.64					
D	0.561	0.581	14.25	14.75					
E	0.402	0.417	10.20	10.60					
F	0.561	0.610	14.25	15.50					
G	0.083	0.107	2.10	2.70					
Н	0.046	0.056	1.17	1.42					
J	0.027	0.034	0.70	0.86					
K	0.140	0.160	3.56	4.06					

Case B-M (REV: R2)

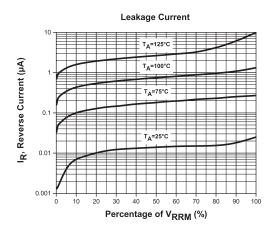
R2 (2-August 2013)

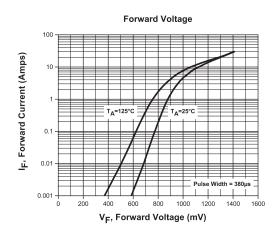
R2

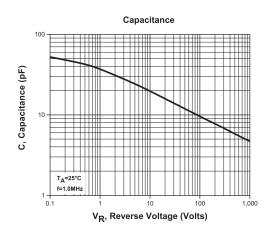
CBR2-L010M SERIES SILICON BRIDGE RECTIFIERS

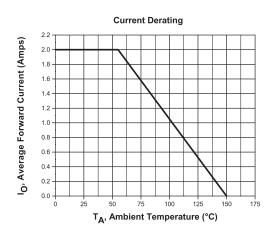


TYPICAL ELECTRICAL CHARACTERISTICS









OUTSTANDING SUPPORT AND SUPERIOR SERVICES



PRODUCT SUPPORT

Central's operations team provides the highest level of support to insure product is delivered on-time.

- Supply management (Customer portals)
- · Inventory bonding
- · Consolidated shipping options

- · Custom bar coding for shipments
- · Custom product packing

DESIGNER SUPPORT/SERVICES

Central's applications engineering team is ready to discuss your design challenges. Just ask.

- Free guick ship samples (2nd day air)
- Online technical data and parametric search
- SPICE models
- · Custom electrical curves
- · Environmental regulation compliance
- · Customer specific screening
- · Up-screening capabilities

- Special wafer diffusions
- PbSn plating options
- Package details
- Application notes
- · Application and design sample kits
- Custom product and package development

REQUESTING PRODUCT PLATING

- 1. If requesting Tin/Lead plated devices, add the suffix "TIN/LEAD" to the part number when ordering (example: 2N2222A TIN/LEAD).
- 2. If requesting Lead (Pb) Free plated devices, add the suffix "PBFREE" to the part number when ordering (example: 2N2222A PBFREE).

CONTACT US

Corporate Headquarters & Customer Support Team

Central Semiconductor Corp. 145 Adams Avenue Hauppauge, NY 11788 USA

Main Tel: (631) 435-1110 Main Fax: (631) 435-1824

Support Team Fax: (631) 435-3388

www.centralsemi.com

Worldwide Field Representatives: www.centralsemi.com/wwreps

Worldwide Distributors:

www.centralsemi.com/wwdistributors

For the latest version of Central Semiconductor's **LIMITATIONS AND DAMAGES DISCLAIMER**, which is part of Central's Standard Terms and Conditions of sale, visit: www.centralsemi.com/terms

www.centralsemi.com (001)