

# SAW Components

Data Sheet N 9260 M





# SAW Components N 9260 M IF Filter for Audio Applications 58,75 MHz

**Data Sheet** 

#### Standard

M

#### **Features**

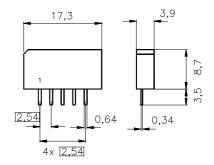
■ TV IF audio filter with pass bands for picture carrier and sound carrier at 54,25 MHz

#### **Terminals**

■ Tinned CuFe alloy

# Plastic package SIP5K

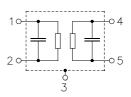




Dimensions in mm, approx. weight 1,0 g

#### Pin configuration

- 1 Input
- 2 Input ground
- 3 Chip carrier ground
- 4 Output
- 5 Output



Туре	Ordering code	Marking and package according to	Packing according to		
N 9260 M	B39588-N9260-M100	C61157-A1-A15	F61074-V8067-Z000		

# **Maximum ratings**

Operable temperature range	$T_{A}$	-25/+65	°C	
Storage temperature range	$T_{\rm stg}$	-40/+85	°C	
DC voltage	$V_{DC}$	5	V	between any terminals
AC voltage	$V_{\sf pp}$	10	V	between any terminals



SAW Components N 9260 M

### **IF Filter for Audio Applications**

58,75 MHz

**Data Sheet** 

#### Characteristics

Reference temperature:  $T_{\rm A}=25~(45)~^{\circ}{\rm C}$ Terminating source impedance:  $Z_{\rm S}=50~\Omega$ Terminating load impedance:  $Z_{\rm L}=2~{\rm k}\Omega~||~3~{\rm pF}$ 

			min.	typ.	max.	
Insertion attenuation						
Reference level for the	58,83 (58,75) MHz		18,6	20,1	21,6	dB
following data						
Relative attenuation		$lpha_{rel}$				
Sound carrier	54,33 (54,25) MHz		-1,5	-0,5	0,5	dB
Color carrier	55,25 (55,17) MHz		20,0	30,0	_	dB
Adjacent picture carrier	52,83 (52,75) MHz		40,0	50,0	_	dB
Adjacent sound carrier	60,33 (60,25) MHz		29,0	37,0	_	dB
Lower sidelobe						
45,08 52,83 (45,00 52,75) MHz			36,0	44,0	_	dB
Upper sidelobe						
60,33 65,08 (60,25 65,00) MHz			28,0	34,0	<u> </u>	dB
Impedance at 58,83 MHz						
Input: 2	$Z_{\rm IN} = R_{\rm IN}    C_{\rm IN}$		_	1,3    10,2	_	$k\Omega \parallel pF$
Output: 2	$Z_{\text{OUT}} = R_{\text{OUT}}    C_{\text{OUT}}$		_	3,3    1,5	_	kΩ    pF
Temperature coefficient of frequency			_	-72	_	ppm/K



**SAW Components** 

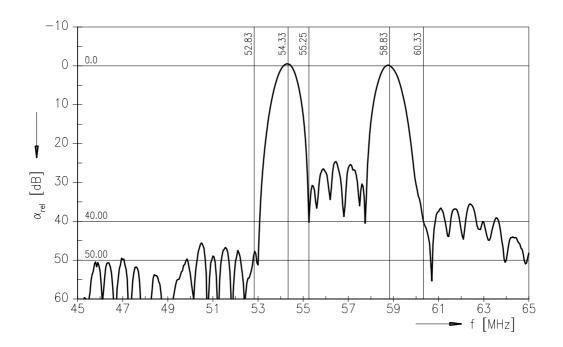
N 9260 M

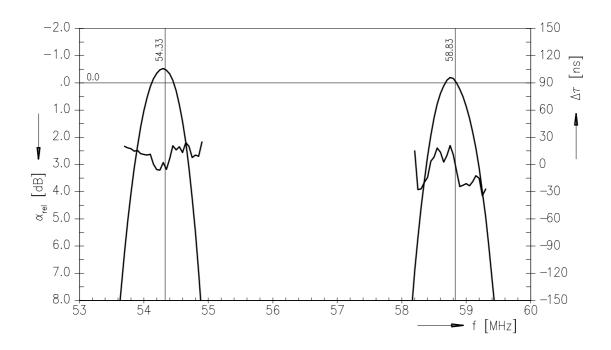
**IF Filter for Audio Applications** 

58,75 MHz

**Data Sheet** 

#### Frequency response







SAW Components N 9260 M

**IF Filter for Audio Applications** 

58,75 MHz

**Data Sheet** 

#### Published by EPCOS AG Surface Acoustic Wave Components Division, SAW CE MM PD P.O. Box 80 17 09, D-81617 München

© EPCOS AG 2001. All Rights Reserved.

As far as patents or other rights of third parties are concerned, liability is only assumed for components per se, not for applications, processes and circuits implemented within components or assemblies.

The information describes the type of component and shall not be considered as assured characteristics.

Terms of delivery and rights to change design reserved.

For questions on technology, prices and delivery please contact the sales offices of EPCOS AG or the international representatives.

Due to technical requirements components may contain dangerous substances. For information on the type in question please also contact one of our sales offices.